# GREEK MYTHS PPT TRIVIA GAME



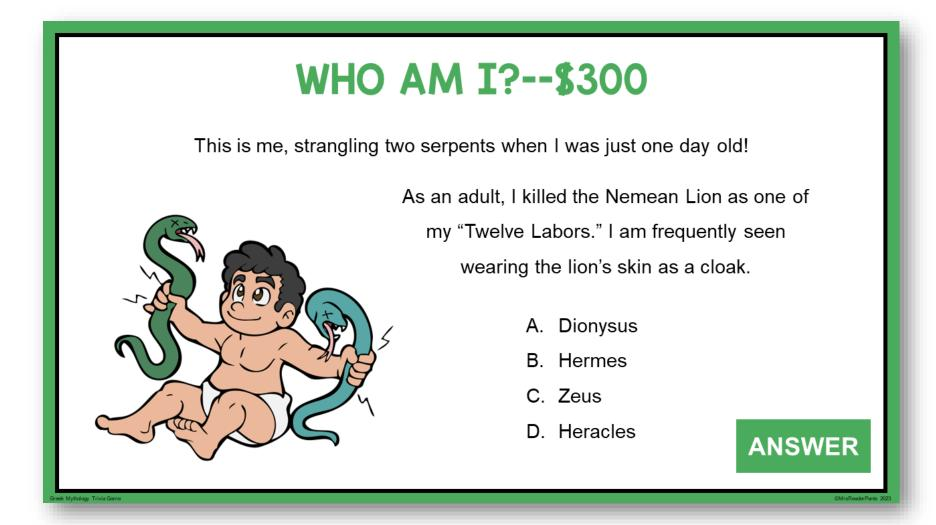
**GRADES** 

4-7

Teach and review Greek mythology



### WORKS ONLY WITH PPT



This game does not work properly outside PowerPoint!

It uses PPT features that **DO NOT WORK** in Google Slides,

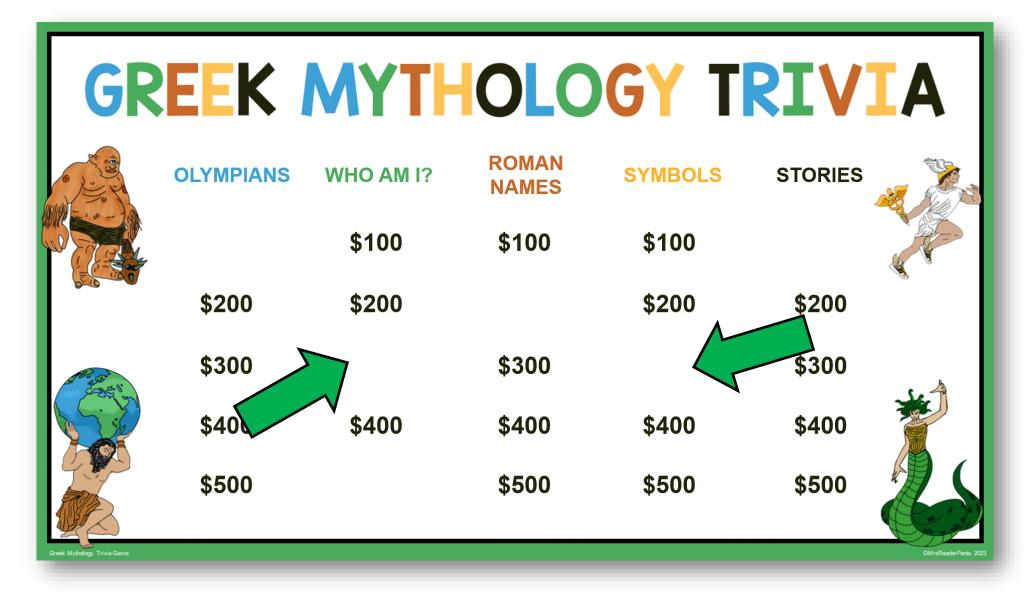
Open Office, Libre Office, or anything else that is not

PowerPoint. Use the **demo link** in the description to check

the game with your version of PPT or Keynote.

## 25 QUESTIONS

(all are multiple choice)



Click on a dollar amount to go to the question. Once you click a question, the dollar amount will disappear.

### CHARACTERS INCLUDED...

### **GODS AND GODDESSES:**

- Zeus / Jupiter
- Poseidon / Neptune
- Hera / Juno
- Demeter / Ceres
- Hestia / Vesta

- Ares / Mars
- Hephaestus / Vulcan
- Aphrodite / Venus
   Hades / Pluto
- Athena / Nike
- Hermes / Mercury

- Artemis / Diana
- Apollo
- Dionysus / Bacchus
- Persephone



### **OTHER POPULAR STORIES:**

- Athena & Arachne
- 12 Labors of Heracles
- Icarus & DaedalusPandora
- Medusa

- Minotaur / Labyrinth
- Atlas (Titan)

### PRIOR KNOWLEDGE NOT ESSENTIAL

### **ROMAN NAMES \$400**

Hades has a dwarf planet named for his


Daman nama What is his Daman nama?

### **ROMAN NAMES \$400**

#### D. Pluto

Pluto is covered with icy mountains and frozen plains. Pluto is smaller than our moon.

The heart-shaped area seen here is a glacier that is the size of Oklahoma and Texas together.

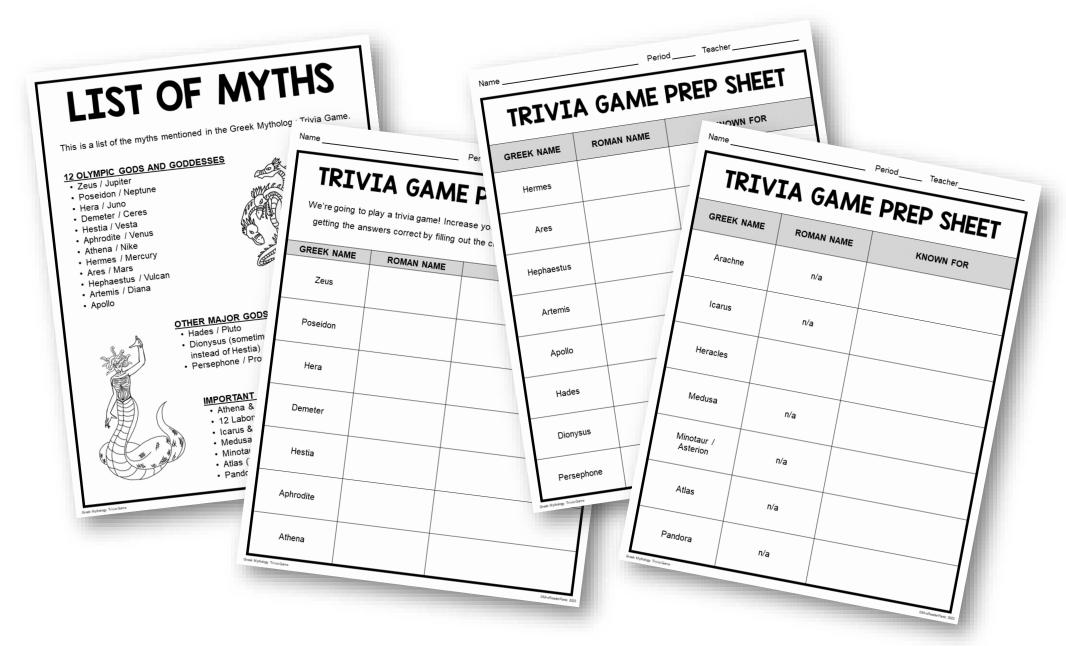


BACK TO

SEE THE QUESTION AGAIN

All questions are multiple choice, so students without prior knowledge of mythology can still play.

## INCLUDES A PRE-GAME "CHEAT SHEET"



This is perfect if students are not familiar with the myths or need a pre-game research assignment. All gods mentioned in game are on this pre-game cheat sheet. <u>Answer Key</u> included!

## TO SEE THE ANSWER SLIDE...

### SYMBOLS \$400



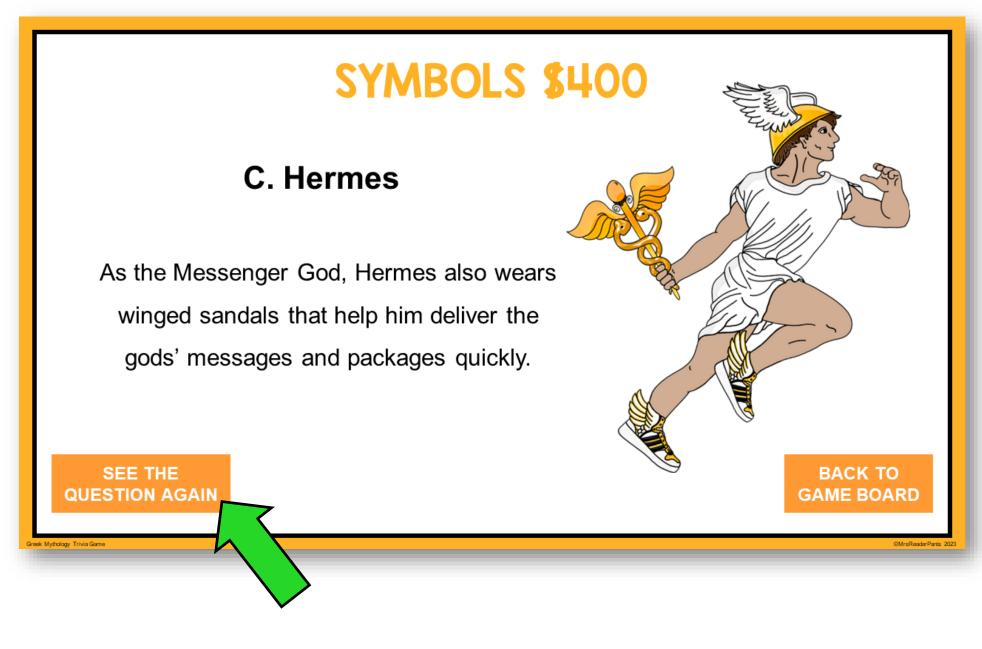
Which god carries this snake staff?

- A. Hades
- B. Ares
- C. Hermes
- D. Apollo

ANSWER

Click ANSWER

## SEE THE QUESTION AGAIN



Use this button if, after answering, students want to see the question again.

## BACK TO GAME BOARD

### STORIES \$400

#### A. The wings got too hot.

Icarus's father warned Icarus not to fly too close to the sun. But when he started flying, Icarus was so exhilarated, he didn't pay attention. He flew too close to the hot sun, which melted the wax on his wings.



SEE THE QUESTION AGAIN

Greek Mythology Trivia Game

BACK TO GAME BOARD

OMrsReaderParts 2023

To return to the game board after the question is answered. When you return to the game board, you will see that the dollar amount for that question has disappeared.

## EDITABLE!



This monster is half-man, half-bull.

What is it called?

### STORIES \$100

#### **B.** Minotaur

The Minotaur's actual name was Asterion. He is the only one of his kind. King Minos feared Asterion and imprisoned him in a giant maze, called the Labyrinth.

Every year, King Minos feeds 7 youths and 7 maidens to the Minotaur. With Princess Ariadne's help, the hero Theseus eventually slays the Minotaur and frees the youths and maidens.

SEE THE QUESTION AGAIN



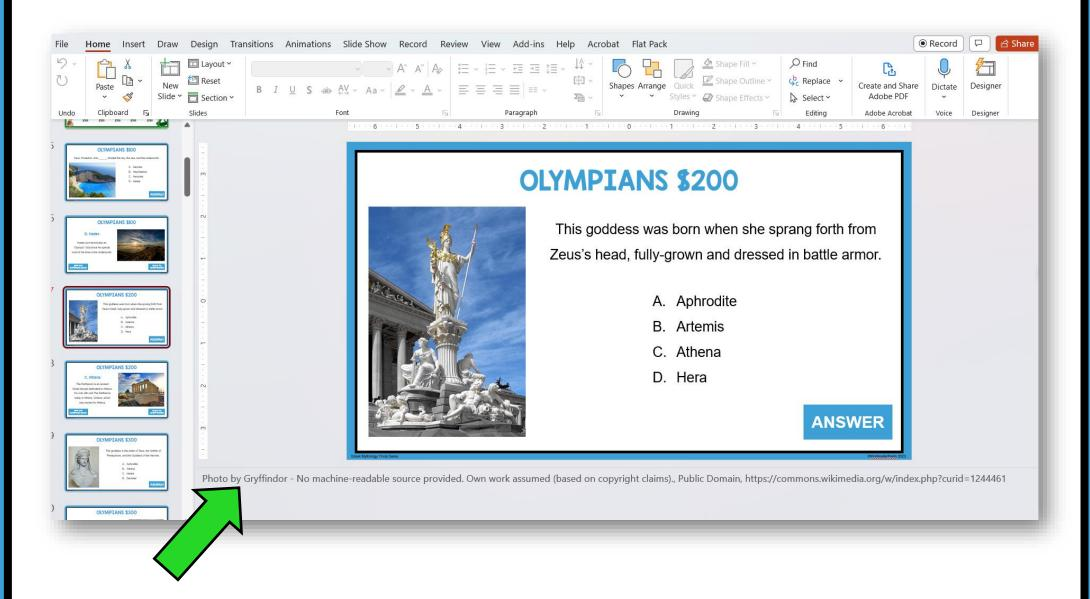
BACK TO GAME BOARD

@MrsReaderPants

Want to re-word the question or answer? You can do that!

All headers, dollar amounts, game categories, questions, and answers are editable. Artwork and photos are not editable.

## ALL SLIDES CONTAIN FULL-COLOR IMAGES



Many images are real photos; some images are secondaryfriendly clipart. Curious where I got the image? The link to the photo source is in the Slide Notes of each slide.

### A LEARNING TOOL

### WHO AM I?--\$400

#### **B.** Ares

Ares doesn't appear prominently in many myths.


Even though he was the God of War, his side (the Trojans)

lost the long and bloody Trojan War. The Greeks won the

war after they gave the Trojans a wooden horse as a gift.

It was a trick - Greek soldiers were hiding inside the horse.

SEE THE QUESTION AGAIN



GM-sParato-Parato 2000

**BACK TO** 

**GAME BOARD** 

All answer slides contain additional facts and information about that question topic.

## NO PREP NEEDED!

### HOW TO PLAY THIS GAME:

- No prep needed! You can play this game "straight out of the box"!
- Divide students into 4-5 teams. I usually have the teams move desks so they can confer on answers.
- Keep score on a whiteboard (teacher or student volunteer), or ask one person on each team to keep track of the scores.



- Team 1 picks a category and dollar amount. Click the question. If the team answers correctly, they "win" that dollar amount.
- If Team 1 answers incorrectly, Team 2 will get a chance to "steal" the question. If Team 2 answers the question correctly, Team 2 wins that dollar amount and gets to choose another question.
- 6. If Team 2 answers incorrectly, the question is thrown out. Team 2 gets to choose a new question.

Not sure how to play? I included step-by-step instructions for game play. No prep needed!